ZANEEN®

RALPH PORTABLE

E84333

base number

1.To build a product code in our configurator select the specify button on the base model # product page

2. To build a manual product code on this datasheet choose from the $\,$ options listed below in blue font and add the suffix to the base model #

GENERAL
Series: Ralph
Brand: Panzeri
Division: Exterior
Mounting Type: Portable
Mounting Location: Table
Subcategory: Ambient

Mounting Location: Table	
Subcategory: Ambient	
PHYSICAL	
Shape: Dome	
Diameter (mm): 350	
Diameter (in): 13 ³ / ₄	
Height (mm): 580	
Height (in): 22 ¹³ / ₁₆	
Light Distribution: Direct / Indirect	
Weight (kg): 3.36	
Weight (lbs): 7.40	
Diffuser: Metallized Brown Synthetic Rattan and Clear PMMA	
Fixture Finish: MEB	
Fixture Material: Synthetic Rattan	

Fixture Material: Synthetic Rattan		
ELECTRICAL		
Number of Lamps: 1		
Lamp Type: LED Retrofit		
Lamp Shape: A19		
Bulb Included: Bulb Not Included		
Total Output Wattage (W): 7		
Max. Wattage Per Lamp (W): 7		
Lamp Base: E26		
Input Voltage (V): 120Vac Direct Line		

LED

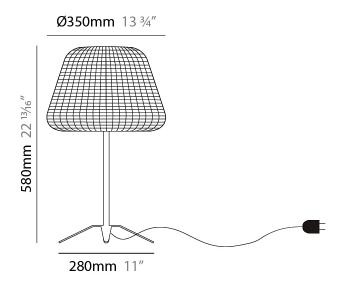
OPTICAL

RATINGS AND CERTIFICATIONS

Certified By: CSA Certified to UL and CSA Standards IP rating: IP65









ZANEEN®

RALPH PORTABLE

E84334

base number

1.To build a product code in our configurator select the specify button on the base model # product page

2. To build a manual product code on this datasheet choose from the options listed below in blue font and add the suffix to the base model #

GENERAL

GENERAL
Series: Ralph
Brand: Panzeri
Division: Exterior
Mounting Type: Portable
Mounting Location: Floor
Subcategory: Ambient

Mounting Type: Portable
Mounting Location: Floor
Subcategory: Ambient
PHYSICAL
Shape: Dome
Diameter (mm): 350
Diameter (in): 13 $\frac{3}{4}$
Height (mm): 1150
Height (in): 45 1/4
Light Distribution: Direct / Indirect
Weight (kg): 3.41
Weight (lbs): 7.51
Diffuser: Metallized Brown Synthetic Rattan and Clear PMMA
Fixture Finish: MEB
Fixture Material: Synthetic Rattan
FLECTRICAL

Tixture Material. Synthetic Nattan		
ELECTRICAL		
Number of Lamps: 1		
Lamp Type: LED Retrofit		
Lamp Shape: A19		
Bulb Included: Bulb Not Included		
Total Output Wattage (W): 7		
Max. Wattage Per Lamp (W): 7		
Lamp Base: E26		
Input Voltage (V): 120Vac Direct Line		


LED

OPTICAL


RATINGS AND CERTIFICATIONS

Certified By: CSA Certified to UL and CSA Standards

IP rating: IP65









ZANEEN®

RALPH PORTABLE

E84340

base number

1.To build a product code in our configurator select the specify button on the base model # product page

2. To build a manual product code on this datasheet choose from the options listed below in blue font and add the suffix to the base model #

GENERAL

GENERAL
Series: Ralph
Brand: Panzeri
Division: Exterior
Mounting Type: Portable
Mounting Location: Floor
Subcategory: Ambient

Mounting Location: Floor
Subcategory: Ambient
PHYSICAL
Shape: Dome
Diameter (mm): 350
Diameter (in): 13 ³ / ₄
Height (mm): 1150
Height (in): 45 1/4
Light Distribution: Direct / Indirect
Weight (kg): 3.84
Weight (lbs): 8.46
Diffuser: Metallized Brown Synthetic Rattan and Clear PMMA
Fixture Finish: MEB
Fixture Material: Synthetic Rattan
ELECTRICAL


ELECTRICAL
Number of Lamps: 1
Lamp Type: LED Retrofit
Lamp Shape: A19
Bulb Included: Bulb Not Included
Total Output Wattage (W): 7
Max. Wattage Per Lamp (W): 7
Lamp Base: E26
Input Voltage (V): 120Vac Direct Line

LED

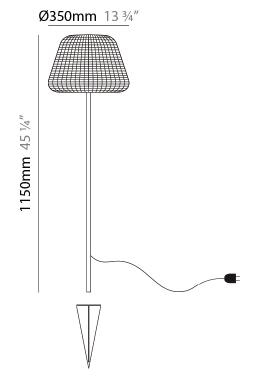
OPTICAL

RATINGS AND CERTIFICATIONS

Certified By: CSA Certified to UL and CSA Standards
IP rating: IP65











RALPH

COLOR FINISH CHART

PROJECT	
TYPE	
SPECIFIER	
QUANTITY	
DATE	

Fixture Finish



Digital: Not all screens are calibrated the same, and therefore, colors will appear differently between screens. **Physical:** When texture is involved, there will be variations in color, character and tone within a product series and between product families.





RALPH

PROJECT
TYPE
SPECIFIER
QUANTITY
DATE

LEGEND

T	Mary D		a 878		special LED (upon request) PGP_PGPW_tupable
	floor-mounted	Á	pivotable	⊛	special LED (upon request) RGB, RGBW, tunable, gold+, meat+, art+, fashion+
7	wall and ceiling: recessed and surface mounted	S	rotating	0	warm dim / natural dimming LED
\uparrow	ceiling-mounted and wall-mounted	Œ	illuminate tilted	0	rechargeable battery powered
\rightarrow	wall-mounted	I	color of suspension cable	THESE	fixture with natural vivid LED (upon request)
Y	omni-directional light distribution		length of suspension cable	CRI	color rendering index
À	direct light distribution		reflector degree selection	(K)	color temperature
X	direct/indirect light distribution	s s	super spot	ĹM	lumen (luminous flux)
Y	indirect light distribution	*	lens	₩ <u></u>	efficacy (lumens per watt)
	asymmetric light distribution	8	lens pack	UGR	Unified Glare Rating (UGR) range from 5-40
Ā	aura light distribution	0	shine ring	*	marine grade (AISI 316 stainless steel)
R	round wall or ceiling cut-out	0	integrated shine ring with diffuser	3	walk on
\Box	square wall or ceiling cut-out		free individual colors 01-29	②	drive on
d C	the supplied jig specifies the cutout dimensions	<u>-</u>	individual colors: 00 (free of charge), 01-25 (extra charge)	DSC	Dark Sky Compliance
□ • _* +	minimum distance (meters) lamp - object	♦	luminaire part to be colored (F1)	Ġ	Americans with Disabilities Act (less than 4" off the wall located between 27"-84" from floor)
$\hat{\perp}$	recessed depth		luminaire part to be colored (F2)		lamp protected against explosion
<u></u>	ceiling thickness in mm		luminaire part to be colored (F3)		blown glass using traditional methods by master glass blower
1	ceiling thickness selection		luminaire part to be colored (F4)	√ ⑨	acoustic material
	dimmable DP (phase), DV (0-10V), DD (dali), DS (step-dim)		luminaire part to be colored (F5)		protection class I, protection insulation
₩ ₩	included or excluded LED driver/transformer/ control gear	•	color of 3-circuit adaptor		protection class II, protection insulation
8	separately switchable	\odot	indirect diffuser	. (1)	ETL Certified to UL and CSA Standards
9	sensor	0	direct diffuser	։ (Մ) ու	UL Certified to UL and CSA Standards
	remote control	(1)	ball-proof (upon request)	(II)	CSA Certified to UL and CSA Standards
9	available upon request	0	accessory	(Z)	Certified for North American Standards

IP RATING

IP20	protected against ingress of solid bodies greater than 12.5mm (finger)
IP33	protected against ingress of solid bodies greater than 2.5mm protected against sprays of water up to 60 degrees from the vertical (rain)
IP40	protected against ingress of solid bodies greater than 1mm (wire) no protection against the ingress of moisture
IP43	protected against ingress of solid bodies greater than 1mm (wire) protected against sprays of water up to 60 degrees from the vertical (rain)
IP44	protected against ingress of solid bodies greater than 1mm (wire) protected against water splashed from all directions
IP54	protected against limited ingress of dust (wet rooms/covered outdoor areas) protected against water splashed from all directions
IP65	protected against ingress of dust protected against jets of water
IP66	protected against ingress of dust protected against powerful jets of water or heavy seas
IP67	protected against ingress of dust protected against immersion of water between 15cm - 1m for 30 minutes
IP68	protected against ingress of dust protected against immersion of water under pressure for long periods

IK RATING

above the surface)

above the surface)

protected against 0.35 joules impact (equivalent to 0.25kg mass dropped from 140mm above the surface)
protected against 0.5 joules impact (equivalent to 0.25kg mass dropped from 200mm above the surface)
protected against 0.7 joules impact (equivalent to 0.25kg mass dropped from 280mm above the surface)
protected against 1 joules impact (equivalent to 0.25kg mass dropped from 400mm above the surface)
protected against 2 joules impact (equivalent to 0.5kg mass dropped from 400mm above the surface)
protected against 5 joules impact (equivalent to 1.7kg mass dropped from 300mm above the surface)
protected against 10 joules impact (equivalent to 5.0kg mass dropped from 200mm above the surface)
protected against 20 joules impact (equivalent to $5.0 kg$ mass dropped from $400 mm$ above the surface)

protected against 0.14 joules impact (equivalent to 0.25kg mass dropped from 56mm

protected against 0.2 joules impact (equivalent to 0.25kg mass dropped from 80mm